#### PEEBLES ONLINE PARKING SURVEY SUMMARY

- 415 responses were received over the 6 week period
- Responses were mostly from residents 81.69%
- 17.08% of respondents usually park in a car park
- 64.34% of the respondents park up to 2 hours
- 76.14% of people parking in Edinburgh Road CP
- 35.66% of people use this car park because it is free and 80.24% of people use this because it is the most convenient
- There was a very small number of park and ride respondents 13
- 64.34% not in favour of standardising charges
- 46.75% would like to see parking charges in Edinburgh Road however,
  46.75% would also like to see no parking charges (multiple selections were possible)
- Only 27.71% would support parking charges in Kingsmeadows
- Only 20.24% would support parking charges in Neidpath
- 59.28% in favour of the bus stop remaining on Eastgate
- 49.88% would prefer that no bus services are moved to Edinburgh Road
  CP
- 55.42% would prefer that the taxi rank stays on Eastgate
- 59.04% would like to a taxi rank in Edinburgh Road CP

## Peebles Parking Working Group - Parking Survey

https://scotborders.citizenspace.com/assets-and-infrastructure/peebles-parking-working-group-parking-survey

This report was created on Monday 17 April 2023 at 11:25 The activity ran from 01/03/2023 to 16/04/2023 Responses to this survey: **415** 

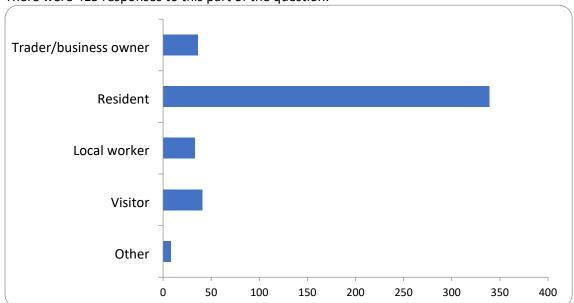
## 1: What is your postcode?

#### **Postcode**

There were 415 responses to this part of the question.

#### 2: I am responding as?

#### Responding

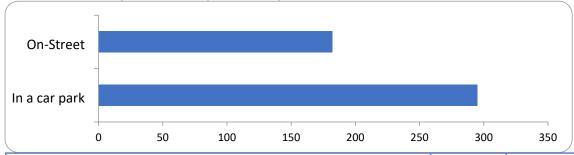


Option	Total	Percent
Trader/business owner	36	8.67%
Resident	339	81.69%
Local worker	33	7.95%
Visitor	41	9.88%
Tourist	0	0.00%
Other	8	1.93%
Not Answered	0	0.00%

## 3: When in Peebles, I usually park

#### on/off

There were 415 responses to this part of the question.

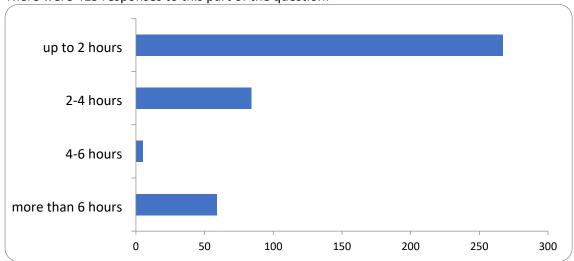


Option	Total	Percent
On-Street	182	43.86%
In a car park	295	71.08%
Not Answered	0	0.00%

## 4: What length of stay do you usually require for parking in Peebles?

#### Length

There were 415 responses to this part of the question.

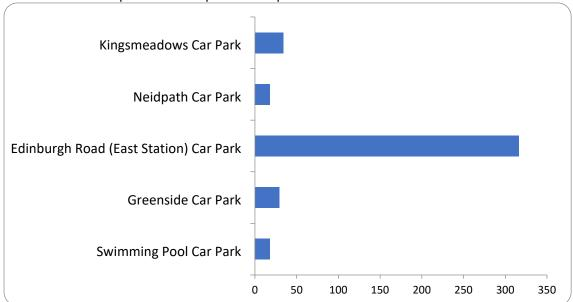


Option	Total	Percent
up to 2 hours	267	64.34%
2-4 hours	84	20.24%
4-6 hours	5	1.20%
more than 6 hours	59	14.22%
Not Answered	0	0.00%

## 5: When in Peebles, which car park do you most frequently use?

**Car Park** 

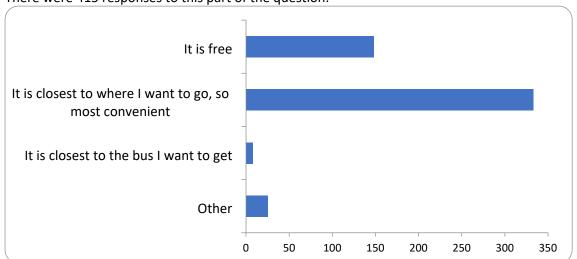
There were 415 responses to this part of the question.



Option	Total	Percent
Kingsmeadows Car Park	34	8.19%
Neidpath Car Park	18	4.34%
Edinburgh Road (East Station) Car Park	316	76.14%
Greenside Car Park	29	6.99%
Swimming Pool Car Park	18	4.34%
Not Answered	0	0.00%

## 6: Why do you choose to park in this car park?

#### **Car Park Why**



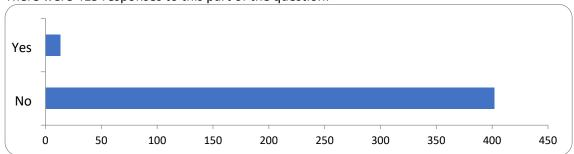
Option	Total	Percent
It is free	148	35.66%

It is closest to where I want to go, so most convenient	333	80.24%
It is closest to the bus I want to get	8	1.93%
Other	25	6.02%
Not Answered	0	0.00%

## 7: Do you park and ride or car share to/from Peebles?

#### Car share

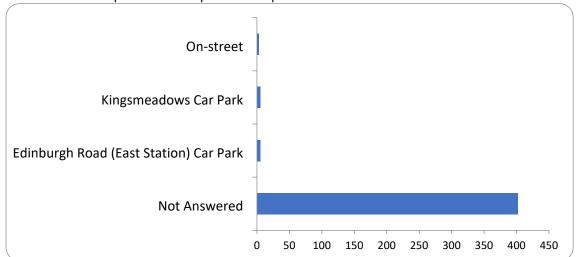
There were 415 responses to this part of the question.



Option	Total	Percent
Yes	13	3.13%
No	402	96.87%
Not Answered	0	0.00%

## 8: When you park and ride or car share in Peebles, where do you park?

#### Car share car park



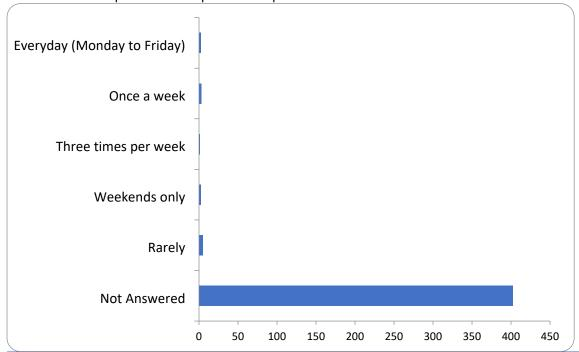
Option	Total	Percent
On-street	3	0.72%
Kingsmeadows Car Park	5	1.20%

Neidpath Car Park	0	0.00%
Edinburgh Road (East Station) Car Park	5	1.20%
Greenside Car Park	0	0.00%
Swimming Pool Car Park	0	0.00%
Not Answered	402	96.87%

## 9: How often do you park and ride or car share in Peebles?

#### **Carshare frequency**

There were 13 responses to this part of the question.

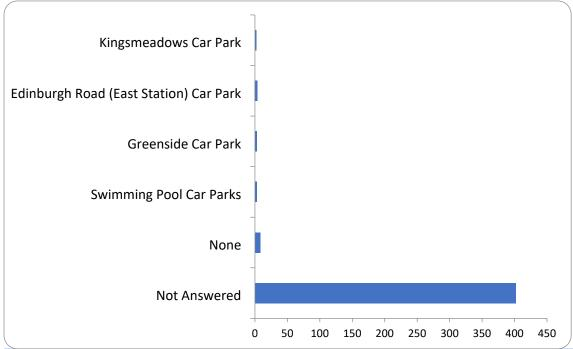


Option	Total	Percent
Everyday (Monday to Friday)	2	0.48%
Once a week	3	0.72%
Twice a week	0	0.00%
Three times per week	1	0.24%
Four times per week	0	0.00%
Weekends only	2	0.48%
Rarely	5	1.20%
Never	0	0.00%
Not Answered	402	96.87%

10: Considering car sharing, on weekdays, would you be in favour of paying to park in any of these car parks?

Willing to pay weekdays

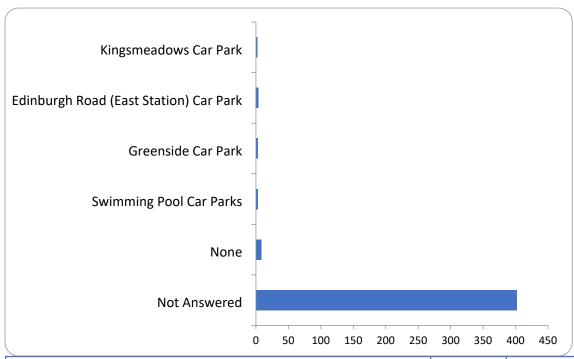
There were 13 responses to this part of the question.



Option	Total	Percent
Kingsmeadows Car Park	2	0.48%
Neidpath Car Park	0	0.00%
Edinburgh Road (East Station) Car Park	4	0.96%
Greenside Car Park	3	0.72%
Swimming Pool Car Parks	3	0.72%
None	8	1.93%
Not Answered	402	96.87%

# 11: Considering car sharing, on weekends, would you be in favour of paying to park in any of these car parks?

#### Willing to pay weekends

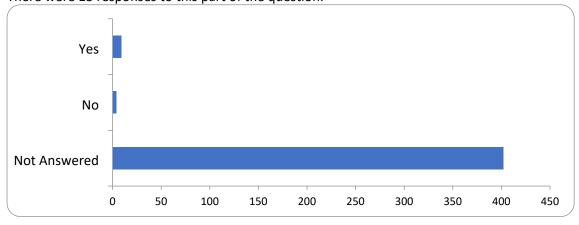


Option	Total	Percent
Kingsmeadows Car Park	2	0.48%
Neidpath Car Park	0	0.00%
Edinburgh Road (East Station) Car Park	4	0.96%
Greenside Car Park	3	0.72%
Swimming Pool Car Parks	3	0.72%
None	8	1.93%
Not Answered	402	96.87%

# 12: Instead of paying daily parking charges in car parks would you be willing to pay for an annual permit?

## This is currently £26 per year.

#### Permit

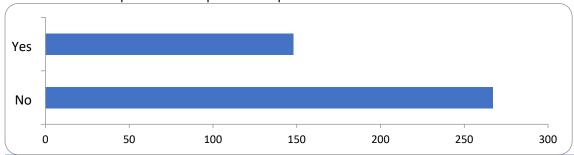


Option	Total	Percent
Yes	9	2.17%
No	4	0.96%
Not Answered	402	96.87%

# 13: Do you think that parking charges across all car parks should be standardised, Monday to Saturday 08:30 to 5:00?

#### Standardised

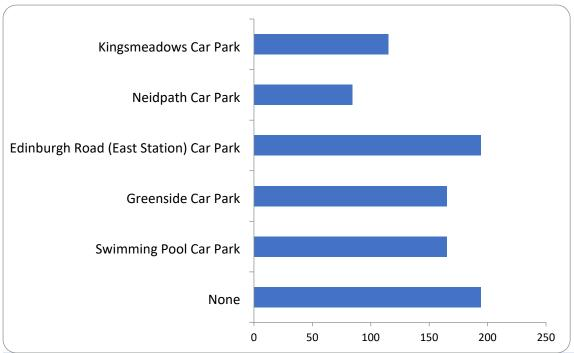
There were 415 responses to this part of the question.



Option	Total	Percent
Yes	148	35.66%
No	267	64.34%
Not Answered	0	0.00%

## 14: I think there should be car parking charges in the following Peebles car parks

#### Which car parks should charge



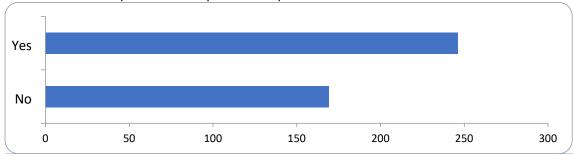
Option	Total	Percent
Kingsmeadows Car Park	115	27.71%
Neidpath Car Park	84	20.24%
Edinburgh Road (East Station) Car Park	194	46.75%
Greenside Car Park	165	39.76%
Swimming Pool Car Park	165	39.76%
None	194	46.75%
Not Answered	0	0.00%

#### reason

There were 349 responses to this part of the question.

## 15: Would you like the main bus stop to remain on Eastgate?

#### **Buses Eastgate**



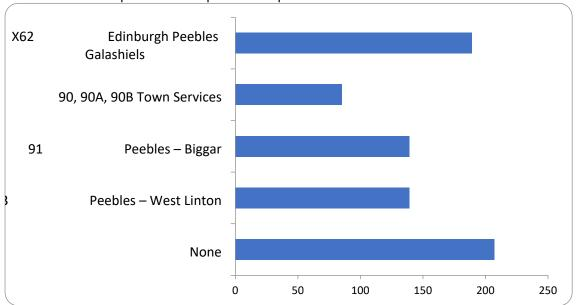
Option	Total	Percent
Yes	246	59.28%
No	169	40.72%
Not Answered	0	0.00%

# 16: Which bus services, if any, would you like to see moved away from the Eastgate and into Edinburgh Road car park?

## This would mean the service would no longer stop at Eastgate

#### **Bus Services to be removed**

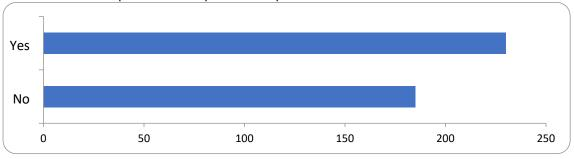
There were 415 responses to this part of the question.



Option	Total	Percent
X62 Edinburgh Peebles Galashiels	189	45.54%
90, 90A, 90B Town Services	85	20.48%
91 Peebles – Biggar	139	33.49%
93 Peebles – West Linton	139	33.49%
None	207	49.88%
Not Answered	0	0.00%

#### 17: Would you like the existing taxi rank to remain on Eastgate?

#### Taxi remain on eastgate



Option	Total	Percent
Yes	230	55.42%
No	185	44.58%
Not Answered	0	0.00%

## 18: Would you like to see a taxi rank in Edinburgh Road Car Park?

## Taxi edinburgh road



Option	Total	Percent
Yes	245	59.04%
No	170	40.96%
Not Answered	0	0.00%